2020

Facilities Operations
Benchmarking and
Performing Indicators Report

Table of Contents University of Missouri System3 University of Missouri - Columbia4 University of Missouri - Kansas City9 Missouri University of Science and Technology..... University of Missouri - St. Louis......19



University of Missouri - Columbia Campus pro Þle:

- 23,715 FTE Students
- 6,991,635 gross square feet maintained
- 1 Cogeneration Power Plant
- 2 Substations
- 137,808 feet of Steam and Condensate Pipe and THydra872..02-an00m8FTE

Sightlines Peer Comparator Institutions:

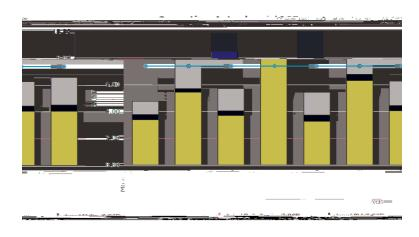
- Northwestern University
- The Pennsylvania State University
- University of Illinois Urbana/Champaign
- University of Iowa General Funds
- University of Maryland College Park
- University of Minnesota Twin Cities
- University of Wisconsin Madison

Sightlines Outsourced Comparator Institutions:

- Chapman University
- Lewis & Clark College
- Nova Southeastern University
- Saint Mary's College of California
- The Catholic University of America
- Widener University

Operating
Actual
Expense

Operating Expense Summary	2016	2017	2018	2019	2020
Total Daily Service	\$23,333,198	\$23,728,078	\$21,394,390	\$21,579,766	\$23,549,822
Planned Maintenance	\$2,788,099	\$2,776,391	\$2,920,809	\$2,762,141	\$2,685,453
Utilities(Electric, Water, Etc.)	\$8,586,202	\$7,690,414	\$8,792,969	\$8,286,592	\$7,459,961
Total	\$34,707,499	\$34,194,883	\$33,108,168	\$32,628,499	\$33,695,236
Cost per GSF	\$5.07	\$4.93	\$4.80	\$4.71	\$4.74



Facilities
Operating
Actuals with
Peer
Comparators

The Facilities Operating Budget Actuals Benchmark analyzes the amount spent each year to operate campus physical assets and the department that maintains them.

- <u>Daily Service</u>: Materials, labor costs, service contracts, o ce expense, etc. associated with the regular maintenance, cleaning and grounds keeping of the campus.
- <u>Planned Maintenance</u>: Materials, labor costs, service contracts, etc. that enhance or extend the useful life of campus buildings and components. Some examples include changing belts and Hers on HVAC equipment, elevator service contracts, sprinkler and Fre alarm system testing/maintenance contracts, etc.
- <u>Utilities</u>: The procurement of utility commodities, i.e. natural gas, oil, steam, electricity, water/sewer, etc. NOTE Utilities costs do not include institutionally held people costs, plant operations or service contracts of utility systems.

Energy Consumption & Expense Summary	2016	2017	2018	2019	2020
MMBTU Used	981,203	949,983	1,040,999	1,026,065	1,032,104
Cost	\$8,409,932	\$8,534,857	\$8,684,034	\$7,916,077	\$6,812,300
Cost/MMBTU	\$8.57	\$8.98	\$8.34	\$7.71	\$6.60
BTU/GSF	136,704	131,937	151,597	150,613	122,867

Campus Energy Consumption

Campus Energy Unit Cost Peer Comparators Energy Consumption

Peer Energy Unit Cost

- <u>Energy Consumption</u> (BTU/GSF): The sum of fossil and electric BTU's per square foot the campus consumes each year. Energy consumption is inßuenced by many factors including region/climate, type of institution, technical complexity, utility systems, campus backlog, etc.
- Energy Total Unit Cost (\$/MMBTU): The composite cost for an MMBTU of energy; includes electricity and all fossil fuels. Region and type of utility system (centralized, independent, co-generation, etc.) greatly inßuence unit cost.

Campus - Custodial Sta

Campus Custodial Sta ng

Campus - Custodial Materials Performance Indicators

Campus Custodial Materials

Campus
Sightline Peer
Comparators

Facility
Operations
Outsourced
Peer
Comparators

Campus Custodial Materials \$/GSF

Sightline Peer Comparators

	Campus - Grounds Sta ^ ng/Supervisor Perfor	mance Indicators	
Campus Custodial Sta ^ ng			Campus Custodial Supervisor Sta ˆ ng
Campus Sightline Peer Comparators			Sightline Peer Comparators
Facility Operations Outsourced Peer Comparators			Facility Operations Outsourced Peer Comparators

Campus - Grounds Materials Performance Indicators

Campus Grounds Materials

Campus
Sightline Peer
Comparators

Facility
Operations
Outsourced
Peer
Comparators

Campus Grounds Materials \$/GSF

Sightline Peer Comparators

Campus Custodial Sta

	Campus - Maintenance Materials Performance	Indicators	
Campus Maintenance Materials			Campus Materials \$/GSF
Campus Sightline Peer Comparators			Sightline Peer Comparators
Facility Operations Outsourced Peer Comparators			Facility Operations Outsourced Peer Comparators

MU - Campus Service Impressions with Peer Comparators General Repair/ Impression **Grounds** Inspection Sightlines of ers a campus inspection as a service to provide an independent judgement of campus appearance gained by an inspection of a representative sample of campus buildings and grounds. The inspection rates are on a scale of 0-5, with 0 being the lowest and 5 being the best score possible. Exterior Inspection (%) – An inspection to evaluate the condition of building envelopes/exteriors, rated on a scale of 0-4. This

Exterior

Inspection

Cleanliness

Inspection

- <u>Exterior Inspection</u> (%) An inspection to evaluate the condition of building envelopes/exteriors, rated on a scale of 0-4. This
 inspection includes exterior doorways, siding, pointing, roofs, windows, etc.
- General Repair/Impression (%) An independent judgment of campus general repair/impression gained by an inspection of a representative sample of campus buildings, on a scale of 0-4. Space is inspected to.
- <u>Cleanliness Inspection</u> (%)— An independent judgment of campus cleanliness gained by an inspection of a representative sample of campus buildings, rated on a scale of 0-4. Space is inspected to determine if it is free from dirt, debris, and stocked with the proper paper products in restrooms, etc.
- <u>Grounds Inspection</u> (%) An evaluation of grounds appearance including plantings, turf, Extures, and walkways, rated on a scale of 0-4.

University of Missouri - Kansas City

Campus Pro Þle

- 10,301 FTE Students
- 3,024,898 gross square feet maintained
- 15,000 feet of Steam and Condensate Pipe and Tunnels
- 1 Main Boiler Plant
- 5 Individual Boiler Plants
- 16,000 feet of Chilled Water Pipe
- 1 Main Chiller Plant
- 1 Small Chiller Plant
- 4 Individual Chiller Plants
- 24,405 feet of Domestic Water Piping
- 24,080 feet of Sewer Piping
- 16,000 feet of Electrical Distribution
- 155,200 feet of Data Conduit
- 170,000 feet of Fiber Optic Cable
- 150,500 feet of Copper OSP Cable

Sightlines Peer Comparator Institutions:


- Indiana Univ. Purdue Univ. Indianapolis
- The University of Alabama at Birmingham
- University of Arkansas
- University of Central Florida
- University of Missouri St. Louis
- Virginia Commonwealth University
- Washburn University
- Wayne State University

Sightlines Outsourced Comparator Institutions:

- Chapman University
- Lewis & Clark College
- Nova Southeastern University
- Saint Mary's College of California
- The Catholic University of America
- Widener University

UMKC - Operating Expense Summary

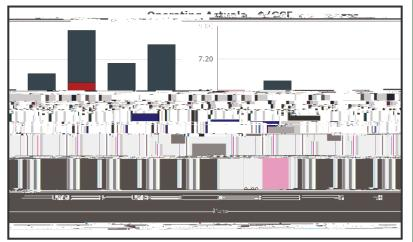
Operating Expense Summary	2016	2017	2018	2019	2020
Total Daily Service	\$9,353,770	\$9,113,488	\$9,220,579	\$8,450,770	\$8,001,122
Planned Maintenance	1,408,590	1,535,603	1,470,603	1,574,640	1,635,137
Utilities(Electric, Water, Etc.)	6,996,473	7,617,757	7,465,549	6,891,869	6,978,951
Total	\$17,758,833	\$18,266,848	\$18,156,573	\$16,917,279	\$16,615,210
Cost per GSF	\$5.87	\$6.04	\$6.00	\$5.60	\$5.50



Operating

Actual

Expense



Facilities
Operating
Actuals with
Peer
Comparators

The Facilities Operating Budget Actuals Benchmark analyzes the amount spent each year to operate campus physical assets and the department that maintains them.

- <u>Daily Service</u>: Materials, labor costs, service contracts, o ce expense, etc. associated with the regular maintenance, cleaning and grounds keeping of the campus.
- <u>Planned Maintenance</u>: Materials, labor costs, service contracts, etc. that enhance or extend the useful life of campus buildings and components. Some examples include changing belts and Hers on HVAC equipment, elevator service contracts, sprinkler and Fre alarm system testing/maintenance contracts, etc.
- <u>Utilities</u>: The procurement of utility commodities, i.e. natural gas, oil, steam, electricity, water/sewer, etc. NOTE Utilities costs do not include institutionally held people costs, plant operations or service contracts of utility systems.

Campus Energy Consumption

Campus Energy Unit Cost Peer Comparators Energy Consumption

Peer Energy Unit Cost

	Campus - Custodial Sta ng/Supervisor Perfo	rmance Indicators	
Campus Custodial Sta [^] ng			Campus Custodial Supervisor Sta ^ ng
Campus Sightline Peer Comparators			Sightline Peer Comparators
Facility Operations Outsourced Peer Comparators			Facility Operations Outsourced Peer Comparators

Campus - Custodial Materials Performance Indicators

Campus Custodial Materials

Campus

	Campus - Grounds Sta ^ ng/Supervisor Perfor	mance Indicators	
Campus Custodial Sta ^ ng			Campus Custodial Supervisor Sta ˆ ng
Campus Sightline Peer Comparators			Sightline Peer Comparators
Facility Operations Outsourced Peer Comparators			Facility Operations Outsourced Peer Comparators

Campus Grounds Materials

Campus - Maintenance Sta ^ ng/Supervisor Performance Indicators

Campus Custodial Sta ng

Campus Sightline Peer Comparators

Þ∮∯ÑR∕Sr**È**S8

	Campus - Maintenance Materials Performance	Indicators	
Campus Maintenance Materials			Campus Materials \$/GSF
Campus Sightline Peer Comparators			Sightline Peer Comparators
Facility Operations Outsourced Peer Comparators			Facility Operations Outsourced Peer Comparators

Sightlines Outsourced Comparator Institutions:

- Chapman University
- Lewis & Clark College
- Nova Southeastern University

- <u>Planned Maintenance</u>: Materials, labor costs, service contracts, etc. the enhance or extend the useful life of campus buildings and components. Some examples include changing belts and Piters on H\. C equipment, elevator service contracts, sprinkler and Piters alarm system testing/maintenance contracts, etc.
- <u>Utilities</u>: The procurement of utility commodities, i.e. natural gas, oil, st am, electricity, water/sewer, etc. NOTE Utilities costs do not include institutionally held people costs, plant operations or service contracts of utility systems.



	Campus - Custodial Sta ng/Supervisor Perfo	rmance Indicators	
Campus Custodial Sta ^ ng			Campus Custodial Supervisor Sta ˆ ng
Campus Sightline Peer Comparators			Sightline Peer Comparators
Facility Operations Outsourced Peer Comparators			Facility Operations Outsourced Peer Comparators

Campus - Custodial Materials Performance Indicators

Campus Custodial Materials


Campus
Sightline Peer
Comparators

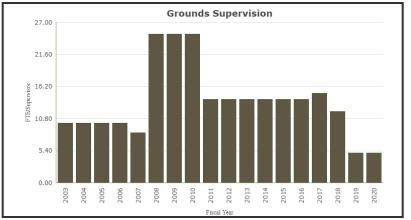
Facility
Operations
Outsourced
Peer
Comparators

Campus Custodial Materials \$/GSF

Sightline Peer Comparators

Campus - Grounds Sta ng/Supervisor Performance Indicators



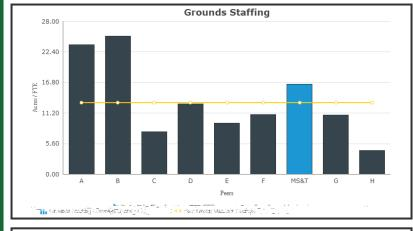


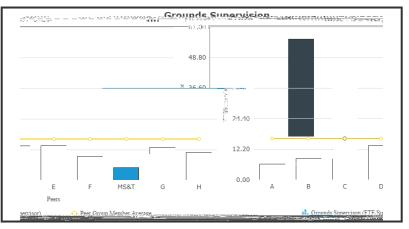
Campus Sightline Peer Comparators

Campus

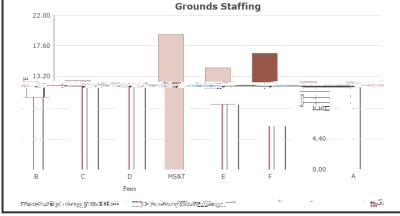
Custodial

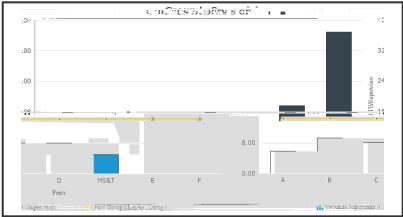
Sta ng





Facility
Operations
Outsourced
Peer
Comparators



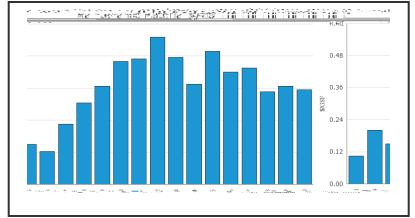


Campus Custodial Supervisor Sta ng

Sightline Peer Comparators

Campus Grounds Materials

Campus - Maintenance Materials Performance Indicators




Campus Materials \$/GSF


Campus Sightline Peer Comparators

Campus

Maintenance

Materials





Sightline Peer Comparators

Facility

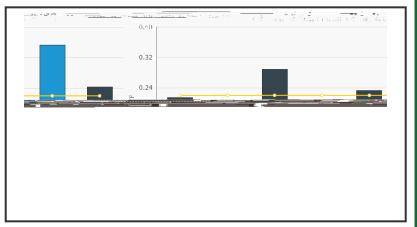
Operations

Outsourced

Peer

Comparators





General Repair/ Impression Exterior Inspection Cleanliness Grounds Inspection Inspection -33-

University of Missouri - St. Louis

Campus Pro Þle

- 7,013 FTE students
- 2,771,404 gross square feet maintained
- 53,000 feet of Domestic Water Distribution
- 14,000 feet of Domestic Water Plant Fire Water
- 10,000 feet of Chilled Water Distribution
- 65,000 feet of Storm Sewer
- 32,000 feet of Sanitary Sewer
- 45,000 feet of Electric Distribution
- 59.000 feet of Data Distribution
- 25,000 feet of Video Distribution
- 23,000 feet of Telephone Distribution
- 1 Electric Substation
- 24,000 feet of Natural Gas Distribution

Sightlines Peer Comparator Institutions:

- Bloomsburg University of PA
- Edinboro University of PA
- Jackson State University E&G
- Kutztown University of PA
- Millersville University of PA
- Missouri University of Science and Technology
- Portland State University E&G
- University of Massachusetts Dartmouth
- University of Missouri Kansas City
- West Chester University of PA

Sightlines Outsourced Comparator Institutions:

- Chapman University
- Drew University
- Jackson State University
- Lewis & Clark College
- Nova Southeastern University
- Saint Mary's College of California
- The Catholic University of America
- Widener University

Operating Actual Expense Facilities
Operating
Actuals with
Peer
Comparators

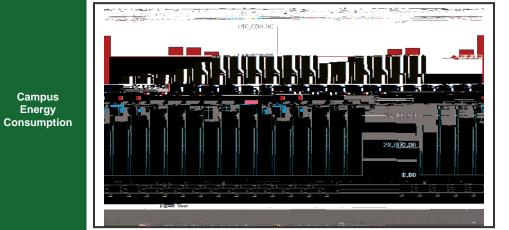
The Facilities Operating Budget Actuals Benchmark analyzes the amount spent each year to operate campus physical assets and the department that maintains them.

- <u>Daily Service</u>: Materials, labor costs, service contracts, o ce expense, etc. associated with the regular maintenance, cleaning and grounds keeping of the campus.
- <u>Planned Maintenance</u>: Materials, labor costs, service contracts, etc. that enhance or extend the useful life of campus buildings and components. Some examples include changing belts and laters on HVAC equipment, elevator service contracts, sprinkler and later alarm system testing/maintenance contracts, etc.

-35-

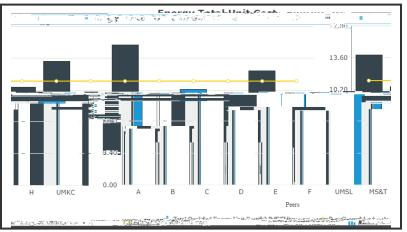
UMSL - Energy Consumption & Expense Summary

Energy Consumption & Expense Summary	2016	2017	2018	2019	2020
MMBTU Used	293,663	326,058	338,111	338,291	324,795
Cost	\$4,127,322	\$3,802,972	\$3,792,884	\$3,794,196	\$3,328,460
Cost/MMBTU	\$14.05	\$11.66	\$11.22	\$11.22	\$10.25
BTU/GSF	107,041	113,004	120,818	120,524	116,263



Peer Comparators Energy Consumption




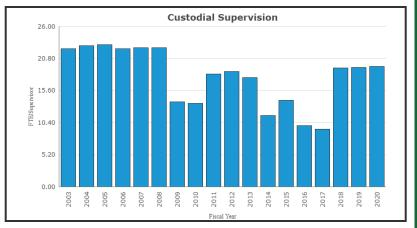


Peer Energy Unit Cost

- <u>Energy Consumption</u> (BTU/GSF): The sum of fossil and electric BTU's per square foot the campus consumes each year. Energy consumption is inßuenced by many factors including region/climate, type of institution, technical complexity, utility systems, campus backlog, etc.
- <u>Energy Total Unit Cost</u> (\$/MMBTU): The composite cost for an MMBTU of energy; includes electricity and all fossil fuels. Region and type of utility system (centralized, independent, co-generation, etc.) greatly inßuence unit cost.

Campus - Custodial Sta ^ ng/Supervisor Performance Indicators






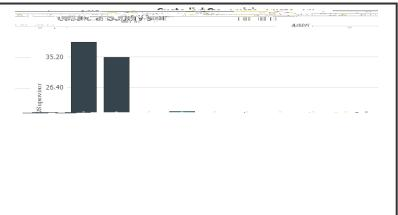
Campus Sightline Peer Comparators

Campus

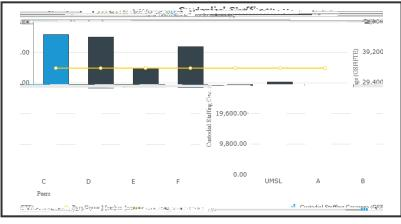
Custodial


Sta ng





Facility
Operations
Outsourced
Peer
Comparators





Operations
Outsourced
Peer
Comparators

Facility

Campus

Custodial

Supervisor

Sta ng

Sightline Peer


Comparators

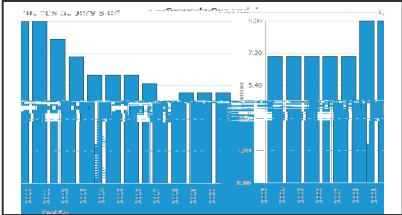
Campus - Custodial Materials Performance Indicators

Campus Custodial Materials

Campus

Campus - Grounds Sta ^ ng/Supervisor Performance Indicators





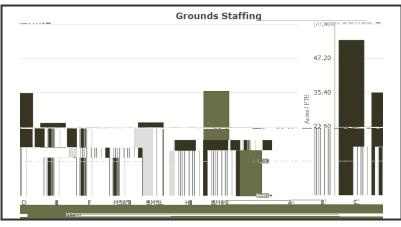
Campus Custodial Supervisor Sta ng

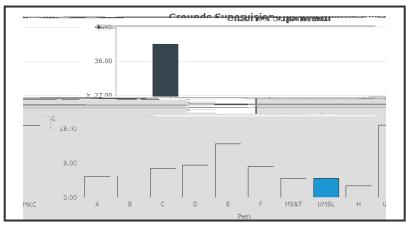
Campus Sightline Peer Comparators

Campus

Custodial

Sta ng





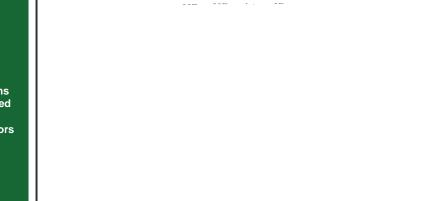
Sightline Peer Comparators

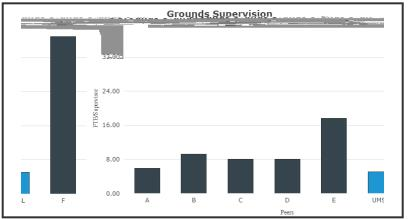
Facility

Operations

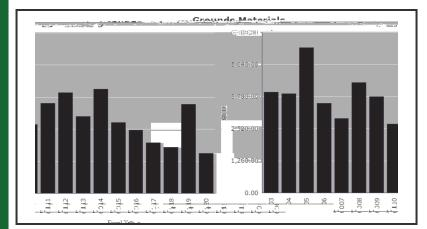
Outsourced

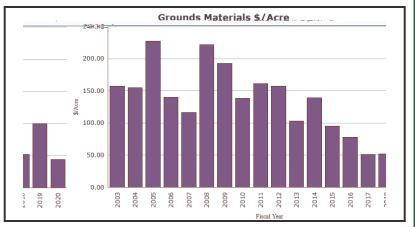
Peer Comparators





Campus - Grounds Materials Performance Indicators





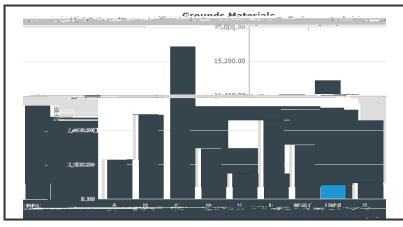
Campus Grounds Materials \$/GSF

Campus Sightline Peer Comparators

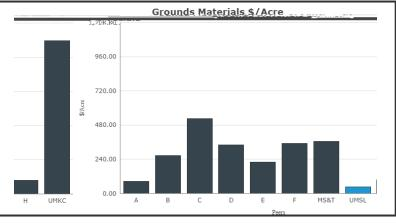
Campus

Grounds

Materials



Grounds Materials



Sightline Peer Comparators


Facility

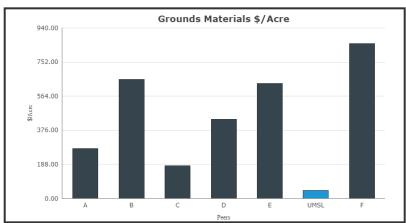
Operations

Outsourced

Peer

Comparators





Operations Outsourced Comparators

Campus - Maintenance Sta ^ ng/Supervisor Performance Indicators

Campus Custodial Sta ng

Campus Sightline Peer Comparators

Þ∮∯ÑR∕Sr**Þ**S8

Campus - Maintenance Materials Performance Indicators

0.32 0.24 0.08 0.00

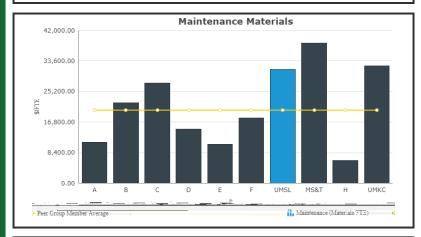
Campus Materials \$/GSF

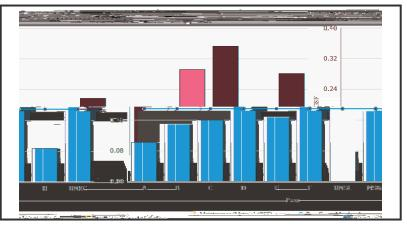
Campus Sightline Peer Comparators

Campus

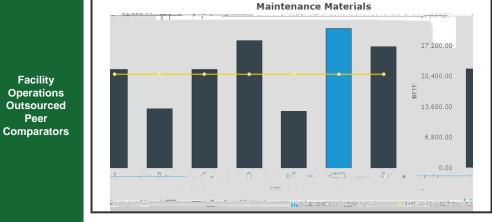
Maintenance


Materials






Sightline Peer Comparators







Division of Finance Facilities Planning and Development University of Missouri System

1105 Carrie Francke Drive Columbia, MO 65211 (573)882-2321

www.umsystem.edu