| | | | | Human Resources | s 2007-08 | | | |
|------------|----------------------|----------------|-----------------|---|----------------------|-----------------|------------------|---------------|
| Institu | ıtion: l | Jnive | rsity c | f Missouri-Columbia (178396) | | | User I | D: 29C0011 |
| Hum | an R | esou | urces | Screening Questions | | | | |
| Does | our ir | nstitu | tion ha | ve any <u>part-time</u> staff? | | | | |
| | | | | question, you will be provided the screens and Fall Staff sections. | to report part- | time staff in t | he Employ | ees by |
| | | | | | j m | Yes | j m | No |
| Do AL | L of th | ne ins | tructio | nal staff at your institution fall into any | of the follow | ing categorie | es? | |
| - | | | • | of the questions below, the Salaries section that a for the Salaries section. | on is NOT app | licable to you | ır institution | and you will |
| j m | No | jm | Yes | Are ALL of the instructional staff military p | ersonnel? | | | |
| j m | No | jn | Yes | Do ALL of the instructional staff contribute | their services | s (e.g., memb | ers of a reli | gious order)? |
| Éf√Y€ | 'T).'.T ö ''c | (T4 ä E | Eh je je | ıHdVIIb(@ VEa@t(T4Ab | | | | |

User ID: 29C0011

Part A - Employees by Assigned Position - Full-time staff, medical school

**** Applicable to institutions with M.D. or D.O. programs ****

Number of full-time staff (medical school) by faculty status and primary function/occupational activity

As of November 1, 2007

Faculty status

Primary function/ occupational activity (mutually exclusive categories) Without faculty status Total

Part B - Employees by Assigned Position

Part B - Employees by Assigned Position - Part-time staff, medical school

**** Applicable to institutions with M.D. or D.O. programs ****

Number of part-time staff (medical school) by faculty status and primary function/occupational activity

As of November 1, 2007

Faculty status

| Primary function/ occupational activity (mutually exclusive categories) | <u>Tenured</u> | On tenure track | Not on tenure track/ no tenure system | Without faculty status | | <u>Graduate</u> assistants |
|--|----------------|--------------------|---|------------------------|-----|-------------------------------|
| Primarily instruction | 15 | 5 | 122 | | 142 | 45 |
| Instruction/research/public service/clinical | | | 18 | | 18 | 13 |
| Primarily instruction + Instruction/research/public service/clinical | 15 | 5 | 140 | 0 | 160 | 58 |
| Primarily research | | 2 | 16 | | 18 | 41 |
| Primarily public service | 2 | | 8 | | 10 | 3 |
| Primarily instruction + Instruction/research/public service/clinical + Primarily research + Primarily public service | 17 | 7 | 164 | 0 | 188 | 102 |
| Executive/administrative/managerial | | | | 6 | 6 | |

Part C - Employees by Assigned Position - Total number of staff

Total number of staff by employment status and primary function/occupational activity

User ID: 29C0011

(Excludes graduate assistants)

As of November 1, 2007

| Primary function/occupational activity | Full- time | Full-time py | Part- time | Part-time py | Total |
|---|---------------|-----------------|---------------|-----------------|-------|
| Primarily instruction | 1,622 | 1,568 | 768 | 694 | 2,390 |
| Instruction/research/public service | 439 | 426 | 215 | 224 | 654 |
| Primarily instruction + Instruction/research/public service | 2,061 | 1,994 | 983 | 918 | 3,044 |
| Primarily research | 497 | 494 | 117 | 134 | 614 |
| Primarily public service | 425 | 419 | 66 | 62 | 491 |

Part D - Salaries - Full-time instructional

Part D - Salaries - Full-time instructional staff on 9/10-month contracts/teaching periods - Faculty status

**** Applicable to 4-year degree-granting institutions only ****


Number of full-time instructional staff on 9/10-month contracts/teaching periods by faculty status, gender, and academic rank

As of November 1, 2007

Faculty status

Gender and academic rank

Without Total from Part D faculty (Headcount screen) status



User ID: 29C0011

Part E - Salaries - Full-time instructional staff on 11/12-month contracts/teaching periods - Salary outlays

Salaries of full-time instructional staff on 11/12-month contracts/teaching periods by gender and academic rank

As of November 1, 2007

| Gender and academic rank | Number Salary | outlays | Average salary | Prior year Average salary |
|--------------------------|---------------|-----------|----------------|------------------------------|
| Men | | | | |
| Professors | 72 | 9,439,055 | 131,098 | 129,928 |
| Associate professors | 51 | 4,464,173 | 87,533 | 84,970 |
| Assistant professors | 46 | 3,288,505 | 71,489 | 69,382 |
| Instructors | 18 | 869,803 | 48,322 | 47,284 |
| Lecturers | 21 | 821,205 | 39,105 | 41,332 |

Part F - Salaries - Full-time instructional staff on 9/10-month contracts/teaching periods - Fringe benefits

User ID: 29C0011

Fringe benefits

Part F - Salaries - Full-time instructional staff on 11/12-month contracts/teaching periods - Fringe benefits

Part G - Fall Staff - Full-time instruction/research/public service staff - Tenured

User ID: 29C0011

Part G - Fall Staff - Full-time instruction/research/public service staff - On tenure track

Number of full-time staff with faculty status who are <u>On tenure track</u> and whose primary responsibility is instruction, research, and/or public service by academic rank, gender, and race/ethnicity

| As of November 1, 200 | As | of | Nove | mber | 1. | 2007 |
|-----------------------|----|----|------|------|----|------|
|-----------------------|----|----|------|------|----|------|

| Gender and race/ethnicity | Professors | Associate professors | Assistant professors | Instructors | _ | No academic ank | Total |
|----------------------------------|------------|----------------------|----------------------|-------------|---|--------------------|-------|
| Men | | | | | | | |
| Nonresident Alien | 0 | 2 | 36 | 0 | 0 | | 38 |
| Black, non-Hispanic | 0 | 1 | 6 | 0 | 0 | | 7 |
| American Indian/Alaska Native | 0 | 0 | 0 | 0 | 0 | | 0 |

User ID: 29C0011

Part G - Fall Staff - Full-time instruction/research/public service staff - Not on tenure track/no tenure system

Number of full-time staff with faculty status who are Not on tenure track and whose primary responsibility is instruction, research, and/or public service OR number of full-time staff whose primary responsibility is instruction, research, and/or public service and who work at an institution with No tenure system by academic rank, gender, and race/ethnicity

As of November 1, 2007

Gender and Associate Assistant race/ethnicity Professors professors professors



Print Forms (data) Page 17 of 39

Institution: University of Missouri-Columbia (178396)

User ID: 29C0011

Part G - Fall Staff - Full-time instruction/research/public service staff - Without faculty status

Number of full-time staff Without faculty status whose primary responsibility is instruction, research, and/or public service by gender and race/ethnicity

As of November 1, 2007

| Gender and race/ethnicity | Total |
|----------------------------------|-------|
| Men | |
| Nonresident Alien | |
| Black, non-Hispanic | |
| American Indian/Alaska Native | |
| Asian/Pacific Islander | |
| <u>Hispanic</u> | |
| White, non-Hispanic | |
| Race/ethnicity unknown | |
| Total men | |
| Women | |
| Nonresident Alien | |
| Black, non-Hispanic | |
| American Indian/Alaska Native | |
| Asian/Pacific Islander | |
| Hispanic | |
| White, non-Hispanic | |
| Race/ethnicity unknown | |
| Total women | |
| Total (men+women) | |
| Total from EAP | 0 |

User ID: 29C0011

Part H - Fall Staff - Full-time instruction/research/public service staff by contract length/teaching period - Headcount

Number of full-time staff whose primary responsibility is instruction, research, and/or public service by contract length/teaching period, gender, and race/ethnicity

(Include all staff from these functions, including those with and without faculty status.)

As of November 1, 2007

Gender and race/ethnicity Less-than-9-month 9/10-month 11/12-month Total

Part H - Fall Staff - Full-time instruction/research/public service staff on 9/10-month contracts/teaching periods - Salary class intervals

User ID: 29C0011

Number of full-time staff on 9/10-month contracts/teaching periods whose primary responsibility is instruction,




Part I - Fall Staff - Full-time clerical and secretarial staff- Salary class intervals

Number of full-time <u>clerical and secretarial</u> staff by salary class intervals, gender, and race/ethnicity

As of November 1, 2007

Below \$20,000 20,000-29,999 30,000-39,999 40,000-49,999 50,000 and above Total

Gender and race/ethnicity Men 2 0 1 0 0 Nonresident alien 3 7 17 3 0 Black, non-Hispanic 0 27 0 American Indian/Alaska Native



Part I - Fall Staff - Full-time service/maintenance staff - Salary class intervals

Number of full-time service/maintenance staff by salary class intervals, gender, and race/ethnicity

As of November 1, 2007

Below \$20,000 20,000-29,999 30,000-39,999 40,000-49,999 50,000 and above $_{\mbox{\scriptsize Total}}$ Gender and race/ethnicity Men 0 0 Nonresident alien 1 0 0 1 31 109 8 3 0 Black, non-Hispanic 151

American Indian/Alaska Native

Part J - Fall Staff - Part-time professional staff

User ID: 29C0011

Number of part

American Indian/Alaska

User ID: 29C0011

Part J - Fall Staff - Graduate assistants and part-time staff totals

Number of <u>part-time</u> staff by primary function/occupational activity, gender, and race/ethnicity

As of November 1, 2007

| Gender and race/ethnicity | Subtotal | Graduate assistants | Part-time total | |
|---------------------------|----------|---------------------|-----------------|--|
| Men | | | | |
| Nonresident Alien | 37 | 428 | 465 | |
| Black, non-Hispanic | 114 | 25 | 139 | |

Print Forms (data) Page 32 of 39

User ID: 29C0011

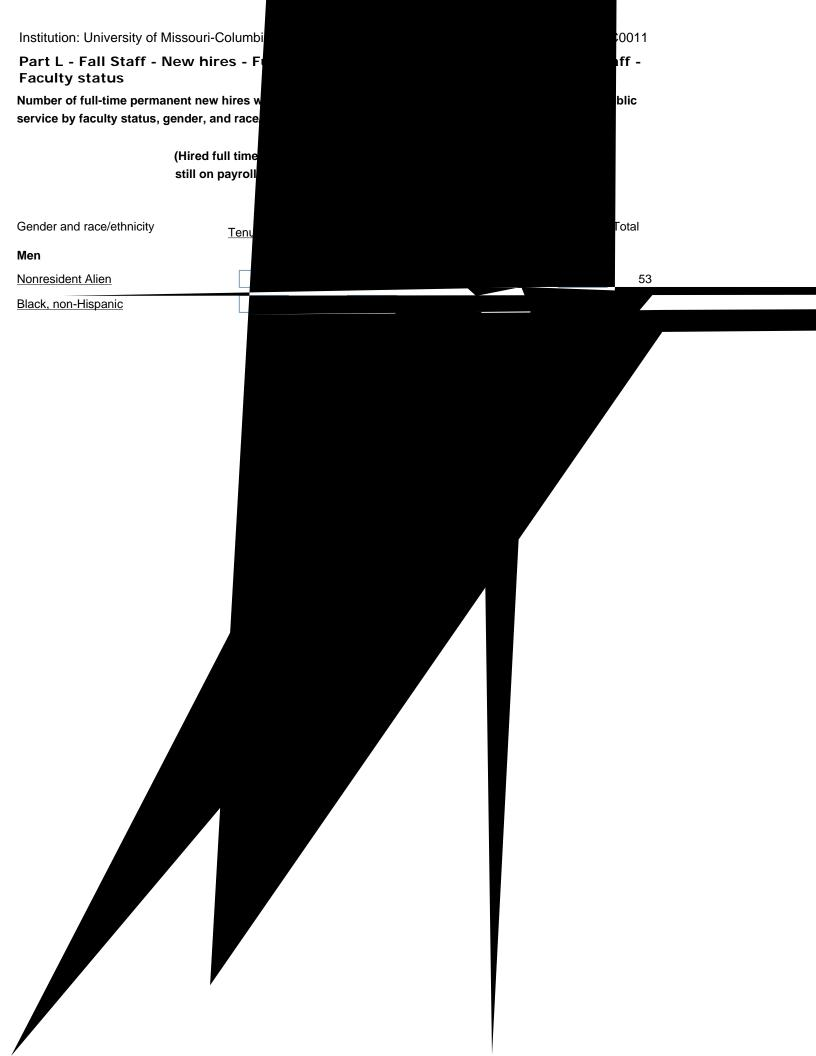
Institution: University of Missouri-Columbia (178396)

Part K - Fall Staff - Total number of staff

Total number of staff by employment status, gender, and race/ethnicity

| As c | of N | ovember | 1. | 2007 |
|------|------|---------|----|------|
|------|------|---------|----|------|

| Gender and race/ethnicity | Full-time men | Full-time women | Part-time men | Part-time women | Total men | Total women |
|----------------------------------|------------------|--------------------|------------------|--------------------|--------------|----------------|
| Nonresident alien | 304 | 154 | 465 | 327 | 769 | 481 |
| Black, non-Hispanic | 314 | 475 | 139 | 233 | 453 | 708 |
| American Indian/Alaska Native | 36 | 37 | 14 | 23 | 50 | 60 |
| Asian/Pacific Islander | 246 | 196 | 56 | 98 | 302 | 294 |
| <u>Hispanic</u> | 74 | 124 | 41 | 76 | 115 | 200 |
| White, non-Hispanic | 4,130 | 5,556 | 2,164 | 3,167 | 6,294 | 8,723 |
| Race/ethnicity unknown | 26 | 3 | 17 | 4 | 43 | 7 |
| Grand total | 5,130 | 6,545 | 2,896 | 3,928 | 8,026 | 10,473 |



Part L - Fall Staff - New hires - Full-time staff by position

Number of full-time permanent new hires by primary function/occupational activity, gender, and race/ethnicity

User ID: 29C0011

(Hired full time between July 1 and October 31, 2007 and still on payroll of the institution as of November 1, 2007)

Institution: University of Missouri-Columbia (178396)

Part L - Fall Staff - New hires - Totals

Total number of full-time permanent new hires by gender and race/ethnicity

(Hired full time between July 1 and October 31, 2007 and still on payroll of the institution as of November 1, 2007)

| | Total men | Total women | Total (men+women) | |
|-------------------------------|-----------|-------------|-------------------|--|
| Nonresident Alien | 57 | 30 | 87 | |
| Black, non-Hispanic | 13 | 33 | 46 | |
| American Indian/Alaska Native | 2 | 3 | 5 | |
| Asian/Pacific Islander | 25 | 21 | 46 | |
| <u>Hispanic</u> | 6 | 8 | 14 | |
| White, non-Hispanic | 207 | 325 | 532 | |
| Race/ethnicity unknown | 0 | 0 | 0 | |
| Grand total | 310 | 420 | 730 | |
| Grand total from Fall 2005 | 267 | 313 | 580 | |

| Institution: University of Missouri-Columbia (178396) | User ID: 29C0011 | | | | | | | |
|---|------------------|--|--|--|--|--|--|--|
| Human Resources Survey Evaluation | | | | | | | | |
| Were any staff members difficult to categorize? If so, please explain in the box below. | | | | | | | | |
| | | | | | | | | |
| | | | | | | | | |
| | | | | | | | | |
| Pringe-36nos 89 | | | | | | | | |
| | | | | | | | | |
| | | | | | | | | |
| | | | | | | | | |
| | | | | | | | | |
| | | | | | | | | |
| | | | | | | | | |
| | | | | | | | | |
| | | | | | | | | |
| | | | | | | | | |
| | | | | | | | | |
| | | | | | | | | |
| | | | | | | | | |
| | | | | | | | | |
| | | | | | | | | |
| | | | | | | | | |
| | | | | | | | | |
| | | | | | | | | |
| | | | | | | | | |
| | | | | | | | | |
| | | | | | | | | |
| | | | | | | | | |
| | | | | | | | | |
| | | | | | | | | |
| | | | | | | | | |
| | | | | | | | | |
| | | | | | | | | |
| | | | | | | | | |

Institution: University of Missouri-Columbia (178396) User ID: 29C0011

Explanation Report

| Number | Source | Location | Description | Severity | Accepted |
|-----------|-----------------------|------------------|--|--------------|------------|
| Screen: I | Headcou | nt | | | |
| 1 | Row 25 Column 2 | Upload File | The number entered, 19, has an expected range of between 9 and 15. Please explain this difference. | Explanation | Yes |
| Reason: | | | from Fall 2005 being a low amount, a slid will be over the expected 25% range. | ght or modes | t increase |
| Global Ed | dits | | | | |
| 2 | | Perform Edits | The average salary for one of the academic ranks in 9/10 month contracts 42035, is not within the expected range between 27524 and 41284. Please fix or explain. | Explanation | Yes |
| Reason: | | | 9/10 month Instructors; 6 are new hires renewed contracts with an average of \$4 | | age of |
| 3 | | Perform Edits | The average salary for one of the academic ranks in 9/10 month contracts 0, is not within the expected range between 57185 and 85777. Please fix or explain. | Explanation | Yes |

Reason: There are no male 9/10 Instructors to report this refrTD0.0i2fting ea)

Print Forms (data)

Page 38 of 39

Print Forms (data) Page 39 of 39

Print Form(s) GoBack